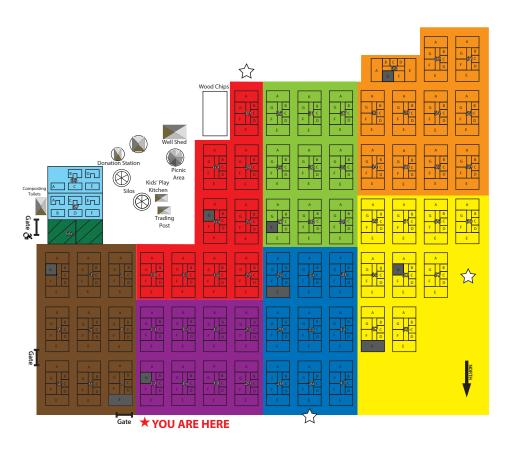
COMMUNITY GARDEN **HANDBOOK**

DUKE FARMS **2023**











Contact Information:

CG@dukefarms.org



The mission of the Duke Farms Community Garden is to offer members the opportunity to grow fresh, delicious food while connecting with nature and your community. The Duke Farms Community Garden follows organic practices - everything we teach and do is about working in harmony with nature.

The purpose of this handbook is to provide guidelines and rules to yield an abundant and positive gardening experience.

A resource list is located on the Community Garden webpage to aid you in addressing any garden management questions or concerns. The Community Garden Newsletter and Facebook page offer additional information and site-specific advice on various gardening topics throughout the season.

HAPPY GARDENING SEASON!







GARDEN PLOT INFORMATION

Primary Gardener:	
Secondary Gardeners:	
Plot Number & Neighborhood:	
Plot Number & Neighborhood:	
Plot Number & Neighborhood:	
TABLE OF CONTENTS	
PLOT REGISTRATION	1
GARDENER RESPONSIBILITIES	2
PARTICIPATION AGREEMENT	3
CONTINUING EDUCATION	5
VOLUNTEER OPPORTUNITIES	6
MAINTAINING YOUR PLOT	7
MAINTENANCE SURVEYS	11
GARDEN PROGRAMS	13
OPERATION & CONDUCT	15

PLOT REGISTRATION

Anyone who lives and/or works in Somerset County, NJ is eligible to participate in the Duke Farms Community Garden.

Plot sizes & fees are as follows:

10x10	\$20
15x15	\$40
15x30	\$60
3 Accessible	\$20

Registration Logistics:

- · All registration is done online.
- Garden plot renewals take place between November 3 10, annually.
- New plot registration for current gardeners occurs between November 17 - November 24, annually.
- Plot registration for the general public begins on January 2.
- Plots are rented on a first-come, first-served basis until no more plots are available. There is no waiting list.
- Returning gardeners are allowed up to 3 plots. New gardeners are restricted to 1 plot.
- In order to renew, gardeners must have met all requirements of the previous year (see pages 3-4).
- Garden plots are for personal use only; no commercial use is permitted.
- · Fees are non-refundable.

If you are unable to fulfill your obligations and would like to terminate your agreement with Duke Farms, please contact the Duke Farms Community Garden staff.



The Duke Farms Community Garden spans 5 acres and is considered the largest allotment-style community garden in the country. It is a challenge to manage this number of gardeners, so strict adherence to our rules and policies, as outlined in this Garden Handbook, is required.

It is the responsibility of each gardener to review the Handbook and contact the Duke Farms Community Garden staff with any questions or concerns.

Primary & Secondary Gardeners

The person who rented the plot is considered the "Primary Gardener". This gardener agrees to be the designated contact for all correspondence and assumes full responsibility for the other gardeners on the application.

Additional gardeners who work in the plot should be listed as "Secondary Gardeners". They may assist in completing requirements for each of the garden plots.

All gardeners are collectively bound by the Participation Agreement signed during registration. Please add new gardeners by contacting Duke Farms Community Garden staff before they begin.

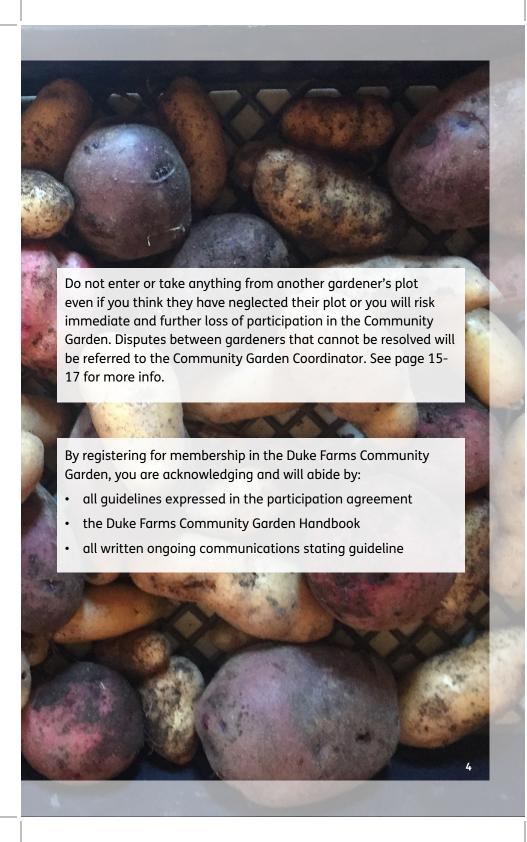
NOTE: Gardeners who fail to fulfill the following requirements will not be eligible to rent any garden plots at Duke Farms for one year.

Please refer to the Community Garden webpage, newsletter, and Facebook page for garden course dates and volunteer opportunities.

PARTICIPATION AGREEMENT

Gardeners are bound to this agreement which is signed online during plot registration. Gardeners are required to fulfill the following obligations annually in order to maintain membership:

- COMMUNICATION: Maintain a valid email address. This
 will be the primary form of communication between staff
 and gardeners. Gardeners also must join the Duke Farms
 Community Garden messaging system for emergency
 alerts and updates. Any changes in email are to be reported
 within 3 business days.
- 2. MAINTENANCE: Plots must be food-centric with at least 50% fruit/vegetable crops. Gardeners must comply with all maintenance expectations listed on pages 11-12. Surveys will be done weekly between April 15 and October 31. If a gardener receives a notice, they must address this issue within one week. See pages 7-12 for more info.
- 3. CONTINUING EDUCATION: Attend 1 elective environmental course of your choice through Duke Farms or another suitable vendor. Record title course & date in your Online Garden Profile on the Community Garden webpage in order to receive credit. NOTE: First year gardeners must complete 3 courses in total: Orientation, Intro to Organic Gardening, and 1 elective. See page 5 for more info.
- 4. VOLUNTEER: Complete 4 hours of volunteer time at Duke Farms for your first garden plot, plus 1 hour for each additional plot. Record hours in your Online Garden Profile on the Community Garden webpage in order to receive credit. See page 6 for more info.
- **5. CODE OF CONDUCT:** Please be courteous in the garden at all times. No alcohol or illegal substances are allowed.





Participation in the Duke Farms Community Garden is contingent upon a gardener's participation in one elective environmental course per year.

- Course may be taken through Duke Farms or another suitable vendor. Duke Farms Programs are listed online at dukefarms.org/ calendar.
- It is the responsibility of each gardener to record the course title and date in the online gardener profile in order to receive credit.
- Your class must be completed and recorded by October 31st in order to rent a plot the following year.

NOTE: First year gardeners must complete 3 courses total: New Gardener Orientation & Introduction to Organic Gardening (both offered through Duke Farms) plus one elective.



VOLUNTEER OPPORTUNITIES

Participation in the Duke Farms Community Garden is contingent upon a gardener's completion of his/her required volunteer hours.

- Each gardener must complete four hours of volunteer time for the first plot, plus one hour for each additional plot.
- It is the responsibility of each gardener to record hours in the online gardener profile in order to receive credit.
- We encourage gardeners to complete and record half of their required hours by August 1. The remaining hours must be completed and recorded before October 31st in order to rent a plot the following year. To receive credit, you must include the date, task performed, and time spent (to the nearest 1/4th hour).

There are three ways gardeners may choose to complete their volunteer requirement. Opportunities will be shared via Newsletter and Facebook.

1. Garden Monitor & Maintain Crew (M&M)

- Work days held the 1st Saturday and 3rd Tuesday of each month between May and October. Note: these M&M sessions are subject to cancellation at any time.
- Registration is not required. One to four hours.
- Many pop-up opportunities in addition to these work days will be shared throughout the season.

2. Events

 Gardeners may volunteer for events in the garden. See page 13 for more info.

3. Giving Garden Program

- To volunteer for your Giving Garden, contact your Neighborhood Coordinator.
- To assist with sorting and delivery of of donated produce, sign up in the "event calendar" of the Community Garden webpage.

MAINTAINING YOUR PLOT

- Garden plots are offered in AS IS condition. Duke Farms is not responsible for soil and overall garden plot conditions, including drainage and other related issues.
- Maintenance surveys will occur between April 15th and October 31st on a weekly basis (see page 11).
- Plots must be cleaned of weeds and cover crops by May 15.
- Gardeners must make provisions for plot maintenance during absences.


Setting Up Your Plot

- HEIGHT: There is a 5-foot height restriction (measured from the main garden pathway) for all items & plants. We recommend trellises be kept to 4 feet to allow for plant growth over the top.
 Maintenance warnings will be issued for plant growth over 5 feet.
- **BOUNDARIES:** Stakes that mark plot corners must be left in place. Fencing is permitted as long as it does not pose a tripping hazard or encroach on adjacent plots. Please plant at least a foot within boundaries to avoid encraochmentas plants grow.
- **COMMON AREA:** Located in the middle of each numbered garden block. No personal materials (aside from hoses) may be stored here.
- **COMPOST/SOIL:** Gardeners must use organic practices in order to improve their plots.
 - All packaged soil and amendments stamped with the OMRI (Organic Materials Review Institute) or USDA Organic label are approved for use in the garden. All amendments without one of these stamps MUST be approved by garden staff before use.
 - Gardeners are welcome to schedule bulk deliveries of compost and soil from approved vendors. Delivery must be scheduled with staff at least 24 hours in advance. Contact garden staff for more information.
 - Use of unapproved materials is grounds for expulsion.

- A thick layer of organic mulch (straw, dried grass or dried leaves) will conserve soil moisture. Gardeners must provide this for their plot.
- GARDEN WASTE: Weeds and other plant debris should be placed in any of 3 garden waste piles (see garden map). Non-biodegradable materials (like plastic) should not be included.
- **COMPOST**: Any homemade compost/garden debris kept in plots must be stored in a solid compost bin.
- WATER: Available on-site. Hoses must be provided by gardeners and may be shared.
- TOOLS: Gardeners are responsible for providing tools to tend their plots.
 A small number of wheelbarrows and garden carts are provided by the Community Garden.
- WOOD CHIPS: Provided by Duke Farms as available for use on pathways.
- TRASH: Duke Farms is a carry in/carry out facility.
- BATHROOM/WATER: Two compost toilets are located near the silos. Water is only available through the spigots and is not potable.
- WILDLIFE: Duke Farms makes no claim or guarantee against damage from wildlife. It is each gardener's responsibility to protect his/her own plots as needed, provided such action meets an organic approach and that it does not affect surrounding neighbors. Small rodent traps are permitted for use within plots and must be checked daily. Any rodent trapped must be removed from the garden. Rodent poison is not permitted.

FALL CLEANUP:

- Please remove all non-secure materials, including chairs and string trellises, by October 31st. Fences and other secure items may remain over the winter.
- If you ARE NOT renewing your plot: The plot must be cleared by October 31st. Any materials remaining after that time are considered property of Duke Farms.



The following items are <u>not</u> permitted in the Community Garden:

- Mechanical tillers
- · Sprinklers
- · Gas powered equipment
- Materials made of PVC plastic type 1, 3 (PVC), or 7
- Treated lumber (pressure treated wood)
- · Chemical fertilizers or pesticides
- Manure
- · Dyed or treated wood chips
- · Insect lures and/or traps; rodent poison
- Bird netting
- · All structures taller than 5 feet
- · Any flying devices, including drones
- The use of any contractors or professional services
 NOTE: Anyone helping in the garden and not listed as a secondary gardener must complete a waiver. Contact cg@dukefarms.org for waiver requests.

The following plants are <u>not</u> permitted in the Community Garden:

- Invasive plants please see full list on the Community Garden webpage
- · Trees, shrubs, or any illegal or poisonous plants
- Castor beans, (Ricinus sp.), Cannabis sp., sunflowers (all varieties), currants, gooseberries (Ribes sp.), shiso/perilla (Perilla frutescens)
- Raspberries, blackberries, mint, tansy, Jerusalem artichoke, garlic chives, and comfrey are only allowed to be planted in pots
- Perennials other than blueberry, strawberry, asparagus, rhubarb, and assorted herbs and flowers are not permitted
- Plants taller than 5 feet should be avoided or trimmed to 5 feet

MAINTENANCE SURVEYS

- Maintenance surveys will occur between April 15th and October 31st on a weekly basis to ensure the safety & comfort of all community gardeners.
- Gardeners are expected to keep their plots weeded, harvested, and well-maintained throughout the season. Gardeners must make provisions for plot maintenance during absences, including vacations.

Expectations

- Weeds: Keep plot weeded. Do not let weeds cover more than 25% of the plot, grow to 12-inches, or to go seed. Plot boundaries between neighbors, pathways (which includes 1/2 of the pathway between garden blocks), and fencing must also be kept free of weeds. Gardeners must cooperate to keep common areas weedfree & woodchipped. NOTE: Gardeners are expected to keep 1/2 of the pathway that surrounds their plot(s) between garden blocks weed-free throughout the season. Weeding this area is only volunteer time when performed at the request of a staff member, garden docent, or M&M crew leader.
- Boundaries: All plants must be kept within the boundaries of all 4 plot edges. No personal materials may be stored in the common area.
- **Height:** No plant, structure, or other item in the plot shall exceed 5 feet in heigh, as measured from ground level of the pathway.
- Materials: Do not use non-permitted materials such as inorganic amendments, manure, & anything over 5 feet tall. See page 10 for a full list.
- Plants: Garden plots should be centered around food production and be at least 50% fruit/vegetable crops. Non-permitted plants include sunflower (all varieties), raspberries, blackberries, & mint. See page 10 for a full list.

- Harvesting: Harvest at least once per week to avoid rotting produce. Notice will be given for severe neglect of crops. If you want the Donation Team to harvest produce from your plot, please make a note on the white board on the Donation Station door.
- Pests: Remove pests as needed. Notice will be given for severe infestations.

Notification System

1st-3rd notices: Email notice is sent with description of problem. Gardener has one week to bring plot into compliance. Notices are cumulative and do not have to be consecutive. All notices are logged into online profile.

4th notice: Final email notice is sent. Garden plot must be cleaned up within one week and maintained for the remainder of the growing season. If not in compliance in one week or at any other point during the growing season, the gardener receives a 5th notice.

5th notice: Plot is reclaimed by Duke Farms; email notification of reclamation is sent and gardener has one week to remove personal belongings. Any materials remaining after one week are considered property of Duke Farms.

Personal Hardship

If you have a personal hardship that is preventing you from successfully maintaining your plot, please contact the staff to request assistance so your plot is not flagged with maintenance warnings.

Assistance Garden staff & docents are available for personal garden consultation or to serve as "Garden Mentors".

Please email cg@dukefarms.org for more information.

GARDEN PROGRAMS

In addition to offering a space for growing food, Duke Farms Community Garden is an educational space where both new and seasoned gardeners can learn about growing organic food in a sustainable, eco-friendly manner. Please check the garden webpage & newsletter for dates and registration info.

We encourage our members to get involved in the many educational and community-building opportunities we offer, including:

- Annual Seed Swap
- · Opening Day Celebration
- Tomato Giveaway
- Mid-summer Celebration
- Giving Gardens (see page 14)
- Garden Workshops (count towards Continuing Education requirement)
- Garden courses



Giving Gardens

The Community Garden is divided into seven garden neighborhoods: Tomatoville, Cauliflower Corner, Turnip Town, Garlic Grove, Cucumber City, Rutabaga Ridge and Broccoli Boro. The neighborhoods were formed to encourage community building among garden neighbors.

Within each neighborhood is a "Giving Garden", a plot maintained to grow organic produce to be donated to local organizations in need. Each neighborhood Giving Garden has Coordinators who will work with volunteer gardeners to prepare, plant, harvest and maintain the neighborhood Giving Garden. Please contact your neighborhood Coordinator to volunteer. No experience needed!

Produce from the Giving Gardens (as well as excess produce from personal plots) may be left in the coolbot located in the "Donation Station" shed. Volunteers will sort, weigh and deliver produce every Monday from late May through October. No experience is needed to participate in the donation program!



Between 2015-2022, Duke Farms Community Gardeners grew and donated over 36,000 lbs. 14 of fresh, organic produce to local food banks as part of our Garden Donation Program.

OPERATION & CONDUCT

Following these rules and responsibilities ensures the safety and well-being for all our gardening participants and visitors. Please report any inappropriate behavior to garden staff. In the event of an emergency, contact Duke Farms Security directly by calling 908-243-3600.

Guidelines

Neither Duke Farms (DF) nor the Doris Duke Foundation (DDF) will be responsible for any accidents, injuries, damages, theft, damage to, loss of, or replacement of any belongings, equipment, materials, tools or plantings. As a member of the Duke Farms Community Garden, you therefore agree to hold harmless and indemnify DF and DDF for any liability, damage, loss or claim that occurs in connection with use of the garden by yourself or any other gardeners or quests. There is no security for personal belongings. Failure to follow any garden or public area rules and regulations, after reasonable attempts to notify Gardener, may result in loss of your garden plot(s). The Gardener will not be eligible for any refund or reimbursement for any seed, plantings, or other materials left at the gardening site. By renting a plot, you acknowledge that you have read and understand the above Statement and will abide by the Duke Farms Community Garden Operation & Conduct Guidelines.

Hours of Operation

The Duke Farms Community Garden is open year-round, sunrise to sunset, seven days per week.

Parking

There are two designated gravel parking areas adjacent to the Community Garden. Please keep in mind that Saturdays during the spring and summer months are high visitation days at Duke Farms and the Community Garden parking lot is used for overflow visitor parking. During Farmers Markets, the Community Garden lots are not available for parking. Email cg@duekfarms.org for ₁₅ accessibility accommodations.

Security & Theft

The Community Garden gates are locked to prevent members of the general public from entering. Codes are changed each year and will be emailed to gardeners. Please do not share the combination code with others. The gates are to remain closed AT ALL TIMES to prevent theft as well as to prevent wildlife from entering.

- Duke Farms has a zero tolerance policy for theft. If you
 are caught in another person's plot without their explicit
 permission, your garden plot privileges will be revoked
 immediately. Each plot is private property. Rotting produce or
 weediness does not mean you are allowed to enter, even if
 you are harvesting for donation.
- 2. Report non-working gate locks to staff via email. Don't assume we are aware of the issue.
- 3. Call security immediately at 908-243-3600 in the event of theft or damage to file a report.
- 4. Please report any suspicious activity to security immediately at the above listed number.
- 5. Do not let anyone into the garden who you do not know.

Safety

Drive carefully and slowly through the Duke Farms parking lot, observing posted speed limits of 10 mph and being aware of pedestrians. Please do not bring anything into the garden that will compromise the safety or enjoyment of the gardeners such as radios, BBQs or pets (excluding service animals). Participants will hold Duke Farms harmless for any and all illnesses that may arise from consuming food produced on Duke Farms' property.

Behavior

- Be courteous and kind in the garden at all times. Inappropriate behavior, or failure to follow the instructions, will be grounds for expulsion from the garden at the discretion of the garden staff.
- Duke Farms is committed to managing a garden community that is free of unlawful discrimination and harassment. Inappropriate verbal, written or physical actions will be considered harassment, and will be grounds for expulsion at the discretion of the garden staff.
- Remain on designated wood-chipped paths. Cutting through other gardens is inappropriate and considered trespassing.
- Gardeners are expected to supervise guests or children at all times and are responsible and liable for their conduct.
- Children must be supervised while in the mud kitchen/gazebo area.
- Tobacco, alcohol and illegal substances are not permitted on Duke Farms' property.



Duke Farms

dukefarms.org/cg

© 2023 Duke Farms All rights reserved